

LPCG12-85 (12V 90Ah)

Specifications					
Rated Voltage	12V				
Nominal Capacity	90Ah (C ₂₀ 1.80V/cell)				
Dimensions	Length 306 mm Width 168 mm Container Height 208 mm Total Height 214 mm				
Approx. Weight	26.5 Kg (58.4lbs)				
Terminal	T6				
Layout	1				
Container material	ABS				
Rated Capacity (25°C)	90.0Ah (20hr,4.50A,1.80V/cell) 85.0Ah (10hr,8.50A,1.80V/cell) 75.0Ah (5hr,15.0A,1.75V/cell) 67.2Ah (3hr,22.4A,1.75V/cell) 52.1Ah (1hr,52.1A,1.67V/cell)				
Max. Discharge Current	850A (5s)				
Internal Resistance (25°C)	Approx 7.40mΩ				
Operating Temp. Range	Discharge: -20°C ~55°C (-4~131°F) Charge: 0°C ~40°C (32~104°F) Storage: -20°C ~50°C (-4~122°F)				
Nominal Operating Temp. Range	25±3°C (77±5 °F)				
Cycle Use	Initial Charging Current less than 21.3A.Voltage $14.4V^{-}14,7V$ at 25 °C(77 °F)Temp. Coefficient -30mV/ C				
Standby Use	Initial Charging Current less than 21.3A. Voltage 13.5V~13.8V at 25 °C(77 °F)Temp. Coefficient -20mV/ C				
Effect Of Temp. To Capacity	40°C (104°F) 103% 25°C (77°F) 100% 0°C (32°F) 86%				
Self Discharge	LPCG series batteries may be stored for up to 9 months at 25 °C (77 °F) and then a freshening charge is required. For higher temperatures the time interval will be shorter.				



Description and Features

The LPCG Series gel batteries are specially designed for deep cyclic use. These gel batteries are completely sealed and therefore 100% maintenance free and leak-proof. The powerful and stable gel batteries offer a long service life and are suitable for deep cycle applications. Available in a range of 12V batteries from 30Ah to 200Ah.

Features

- Gel technology
- More resistant to deep discharge and higher temperatures
- Long service life 50% more cycles than VRLA AGM
- Suitable for extreme (deep) cycle applications

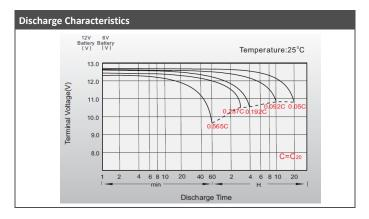
Layout	Terminal	UL certification
	016 [0.63] M6 [0.234]	

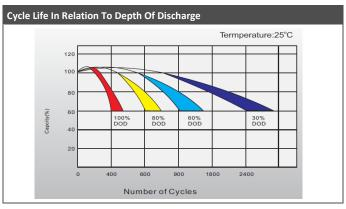
Constant Current Discharge (Amperes) At 25°C (77°F)									
F.V/Time	1 Hr	2 Hr	3 Hr	4 Hr	5 Hr	6 Hr	8 Hr	10 Hr	20 Hr
1.85V/cell	40.0	24.7	19.6	15.9	13.9	12.1	9.83	8.33	4.30
1.80V/cell	44.2	27.2	21.5	17.3	14.6	12.8	10.3	8.50	4.50
1.75V/cell	49.6	29.2	22.4	17.9	15.0	13.2	10.4	8.76	4.64
1.67V/cell	52.1	30.3	23.1	18.2	15.5	13.5	10.6	8.84	4.74
1.60V/cell	53.8	31.0	23.4	18.5	15.8	13.7	10.7	8.93	4.80

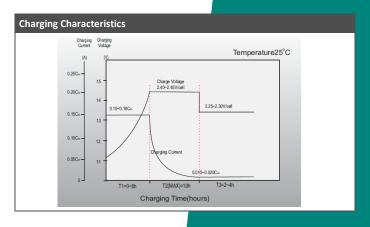
Constant Power Discharge (Watts/Cell) At 25°C (77°F)									
F.V/Time	1 Hr	2 Hr	3 Hr	4 Hr	5 Hr	6 Hr	8 Hr	10 Hr	20 Hr
1.85V/cell	77.7	48.3	38.5	31.3	27.3	23.9	19.4	16.5	8.56
1.80V/cell	85.3	52.9	42.0	33.9	28.7	25.2	20.2	16.8	8.94
1.75V/cell	95.0	56.4	43.5	34.8	29.4	26.0	20.5	17.3	9.20
1.67V/cell	98.7	58.2	44.6	35.2	30.1	26.3	20.8	17.4	9.39
1.60V/cell	101.0	59.0	44.8	35.7	30.6	26.6	20.9	17.5	9.51

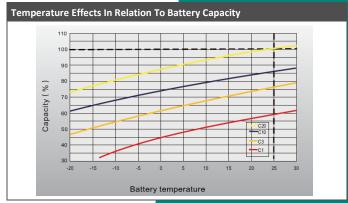


LPCG12-85 (12V 90Ah)









Applications

- Electrically powered wheelchair
- Vehicle in place of walking
- Lawn-mower
- Golf trolleys and golf cart
- Railway and marine systems

General Features

- Special plate design, long cycle life
- ≥600 Cycles @ 80%DOD
- Operation temperature -20~55°C
- ≤2% Self discharge per month
- Good deep discharge resilience performance

Standards

- IEC 60896 Certified
- Classified as "Long Life" according to Eurobat
- UL Certified
- UKCA Certified (for UK)
- IATF16949, ISO 9001, ISO 14001 and OHSAS 18001 certified production facilities

(Note) All above information shall be changed without prior notice, Landport Batteries reserves the right to explain and update the latest information.